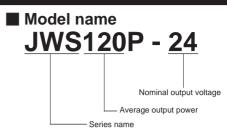
JWS-P-SERIES

Peak current / Single output 70 ~ 480W







■ Features

- C€ marking (Low Voltage Directive)
- Applicable to peak output current, compact package
- Universal Input (85 ~ 265VAC)
- Power Factor & Harmonic Correction (Conform to EN61000-3-2)
- EMI (Built to meet EN55011-A, EN55022-A, VCCI-A, FCC-A)
- Remote ON/OFF control (JWS240P & JWS480P)

Specifications

1. Input voltage range	85 ~ 265VAC (47 ~ 63Hz) Universal input					
2. Power Factor	0.99 (typ) at 100VAC Average load, 0.92 (typ) at 200VAC Average load					
3. Cooling	JWS70P, JWS120P: Convection cooling, JWS240P, JWS480P: Forced air by built-in blower					
4. Operating Temperature	-10 ~ +60°C (-10 ~ +50°C: 100%, +60°C: 60%)					
5. Withstand Voltage	Input to output: 3kVAC (20mA), Input to FG: 2kVAC (20mA), Output to FG: 500VAC (100mA) for 1 min.					
6. Conducted emission noise	Built to meet EN55011-A, EN55022-A, FCC class A, VCC I class A					
7. Radiated emission noise	Built to meet EN55011-A, EN55022-A, FCC class A, VCC I class A					
8. PFHC	Built to meet EN61000-3-2					
9. Safety standard	Approved by UL1950 💫 , CSA950 💫 , EN60950 🛕 , VDE0160 🛕 and UL508 🗓 (optional, Note)					
10. Functions	OVP, OCP, Thermal protection, JWS240P, JWS480P: Remote ON/OFF control					

Note: JWS150P 24V output with cover model - UL508 approval is expended to be confirmed in August 2002

■ Line-up

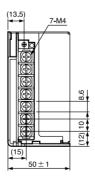
Model		Output Voltage	Average Output Current	Average Output Power	Peak output Current (*1)	Peak output Power (*1)	UL	CSA	EN
JWS70P	JWS70P-24	24V	3.0A	72W	6.0A	144W	0	0	0
	JWS70P-48	48V	1.5A	72W	3.0A	144W	0	0	0
JWS120P	JWS120P-24	24V	5.0A	120W	10.0A	240W	0	0	0
	JWS120P-48	48V	2.5A	120W	5.0A	240W	0	0	0
JWS240P	JWS240P-24	24V	10.0A	240W	20.0A	480W	0	0	0
	JWS240P-36	36V	6.65A	239.4W	13.3A	478.8W	0	0	0
	JWS240P-48	48V	5.0A	240W	10.0A	480W	0	0	0
JWS480P	JWS480P-24	24V	20.0A	480W	40.0A	960W	0	0	0
	JWS480P-48	48V	10.0A	480W	20.0A	960W	0	0	0

^(*1) Operating time at peak output is less than 10 seconds. (Duty \leq 0.5)

O : Safety standard approved

Outline drawing

JWS70P



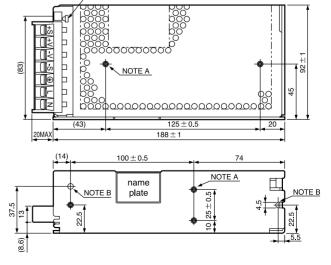


- A: M4 EMBOSSED, TAPPED AND COUNTERSUNK HOLES (5) FOR CUSTOMER CHASSIS MOUNTING. SCREWS MUST NOT PROTRUDE INTO POWER SUPPLY BY MORE THAN 6m/m.
- B: ϕ 4.5 HOLES (2) FOR CUSTOMER CHASSIS MOUNTING. (USE M4 MOUNTING SCREWS.)

Recommended Noise Filter



● Recommended Power Supply Fixture P198



LED

(Unit: mm)

JWS-P-SERIES



