# PRELIMINARY DATA SHEET



# LASER DIODE

# 1 480 nm EDFA APPLICATION InGaAsP MQW-FP LASER DIODE MODULE

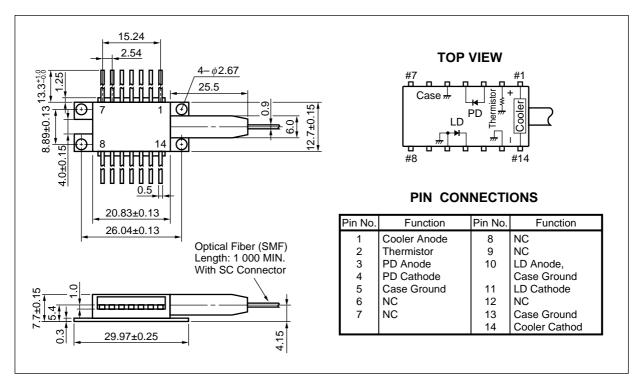
### DESCRIPTION

The NX7462LE-CC is a 1 480 nm pumping laser diode module with optical isolator for an EDFA (Er Doped optical Fiber Amplifier) that can expand the transmission span and compensate optical losses. The device is a Multiple Quantum Well (MQW) structured Fabry-Perot (FP) laser diode that features high output power, high efficiency, and stable fundamental mode.

### **FEATURES**

- InGaAsP MQW-FP laser diode
- High output power Pf = 120 mW MIN. @ IF = 550 mA CW
- Internal optical isolator, thermoelectric cooler and InGaAs monitor photo diode
- Hermetically sealed 14-pin butterfly package
- Single mode fiber pigtail

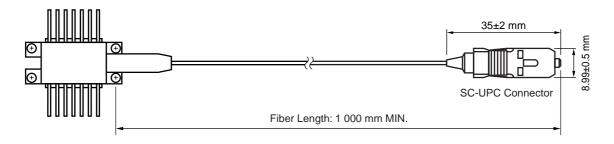
### PACKAGE DIMENSIONS (UNIT: mm)



The information in this document is subject to change without notice. Before using this document, please confirm that this is the latest version. Not all devices/types available in every country. Please check with local NEC representative for availability and additional information.

# **OPTICAL FIBER CHARACTERISTICS**

Parameter	Specification	Unit
Mode Field Diameter	9.5±1	μm
Cladding Diameter	125±2	μm
Maximum Cladding Noncircularity	2	%
Maximum Core/Cladding Concentricity	1.6	%
Outer Diameter	0.9±0.1	mm
Cut-off Wavelength	1 100 to 1 270	nm
Minimum Fiber Bending Radius	30	mm
Fiber Length	1 000 MIN.	mm
Flammability	UL1581 VW-1	



### ORDERING INFORMATION

Part Number	Available Connector
NX7462LE-CC	With SC-UPC Connector

### ABSOLUTE MAXIMUM RATINGS

Parameter	Symbol	Ratings	Unit
Forward Current of LD	lf	720	mA
Reverse Voltage of LD	Vr	2.0	V
Forward Current of PD	lF	10	mA
Reverse Voltage of PD	Vr	20	V
Operating Case Temperature	Tc	-20 to +70	°C
Storage Temperature	Tstg	-40 to +85	°C
Thermistor Current	lt	0.5	mA
Thermistor Voltage	Vt	12.0	V
Cooler Current	lc	1.8	А
Cooler Voltage	Vc	6.0	V
Lead Soldering Temperature	Tsld	260 (10 sec.)	°C

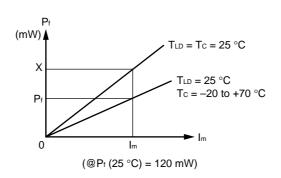
# ELECTRO-OPTICAL CHARACTERISTICS (TLD = 25 °C, Tc = -20 to +70 °C)

Parameter	Symbol	Conditions	MIN.	TYP.	MAX.	Unit
Threshold Current	Ith	CW		25	35	mA
Forward Voltage	VF	IF = 550 mA		2.2	2.7	V
Optical Output Power from Fiber	Pf	I⊧ = 550 mA	120	140		mW
Center Wavelength	λc	I⊧ = 550 mA, RMS (–20 dB)	1 460	1 480	1 490	nm
Spectrum Width	σ	I⊧ = 550 mA, RMS (–20 dB)		4.0	8.0	nm
Isolation	ls	1 460 nm to 1 490 nm	25			dB

### ELECTRO-OPTICAL CHARACTERISTICS (Applicable to Monitor PD: $T_{LD} = 25 \text{ °C}$ , $T_{C} = -20$ to +70 °C)

Parameter	Symbol	Conditions	MIN.	TYP.	MAX.	Unit
Monitor Current	Im	VR = 5 V, IF = 550 mA	500	1 200	2 000	μA
Monitor Dark Current	lь	V <sub>R</sub> = 5 V		2	10	nA
Tracking Error	γ <sup>*1</sup>	I <sub>m</sub> = const.			0.5	dB

\*1  $\gamma = \left| 10 \log \frac{P_f}{120 \text{ mW}} \right|$ 



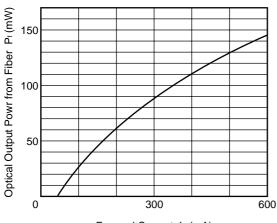
# ELECTRO-OPTICAL CHARACTERISTICS (Applicable to Thermistor and TEC: TLD = 25 °C, Tc = -20 to +70 °C)

Parameter	Symbol	Conditions	MIN.	TYP.	MAX.	Unit
Thermistor Resistance	R	TLD = 25 °C	9.5	10.0	10.5	kΩ
B Constant	В		3 350	3 450	3 550	К
Cooler Current	lc	⊿T = 45 °C, I⊧ = 660 mA		1.2	1.4	А
Cooler Voltage	Vc	⊿T = 45 °C, I⊧ = 660 mA		3.0	3.6	V
Cooling Capacity	$\Delta T^{*1}$	Ic = 1.4 A, I⊧ = 660 mA	45			°C

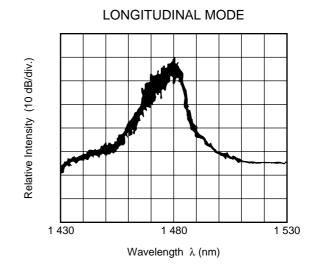
**\*1**  $\Delta T = |Tc - TLD|$ 

### TYPICAL CHARACTERISTICS (Tc = 25 °C)

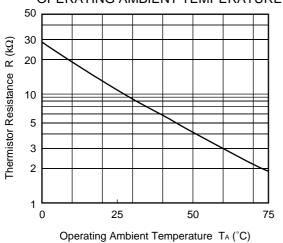
OPTICAL OUTPUT POWER FROM FIBER vs. FORWARD CURRENT



Forward Current IF (mA)



THERMISTOR RESISTANCE vs. OPERATING AMBIENT TEMPERATURE



Remark The graphs indicate nominal characteristics.

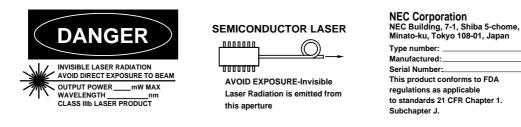
### EDFA PUMPING FP-LD FAMILY

	Absolute Max	imum Ratings	Typical Ch	aracteristics (	Tc=25 °C)		
Part Number	Тс (°С)	T₅tg (°C)	l⊧ (mA)	P <sub>f</sub> (mW)	λc (nm)	Application	Package
			TYP.	MIN.	TYP.		
NX7461LE-CC	-20 to +70	-40 to +85	600	150	1 480	For EDFA pumping	BFY
NX7462LE-CC	-20 to +70	-40 to +85	550	120	1 480	For EDFA pumping	BFY

### REFERENCE

Document Name	Document No.
NEC semiconductor device reliability/quality control system	C11159E
Quality grades on NEC semiconductor devices	C11531E
Semiconductor device mounting technology manual	C10535E
SEMICONDUCTOR SELECTION GUIDE Products & Packages (CD-ROM)	X13769X

### SAFETY INFORMATION ON THIS PRODUCT



Warning Laser Beam	A laser beam is emitted from this diode during operation. The laser beam, visible or invisible, directly or indirectly, may cause injury to the eye or loss of eyesight.
	Do not look directly into the laser beam.
	Avoid exposure to the laser beam, any reflected or collimated beam.
Caution GaAs Products	<ul> <li>The product contains gallium arsenide, GaAs.</li> <li>GaAs vapor and powder are hazardous to human health if inhaled or ingested.</li> <li>Do not destroy or burn the product.</li> <li>Do not cut or cleave off any part of the product.</li> <li>Do not crush or chemically dissolve the product.</li> <li>Do not put the product in the mouth.</li> </ul>
	Follow related laws and ordinances for disposal. The product should be excluded from general industrial waste or household garbage.
Caution Optical Fiber	<ul><li>A glass-fiber is attached on the product. Handle with care.</li><li>When the fiber is broken or damaged, handle carefully to avoid injury from the damaged part or fragments.</li></ul>

The export of this product from Japan is prohibited without governmental license. To export or re-export this product from a country other than Japan may also be prohibited without a license from that country. Please call an NEC sales representative.

- The information in this document is current as of April, 2001. The information is subject to change without notice. For actual design-in, refer to the latest publications of NEC's data sheets or data books, etc., for the most up-to-date specifications of NEC semiconductor products. Not all products and/or types are available in every country. Please check with an NEC sales representative for availability and additional information.
- No part of this document may be copied or reproduced in any form or by any means without prior written consent of NEC. NEC assumes no responsibility for any errors that may appear in this document.
- NEC does not assume any liability for infringement of patents, copyrights or other intellectual property rights of third parties by or arising from the use of NEC semiconductor products listed in this document or any other liability arising from the use of such products. No license, express, implied or otherwise, is granted under any patents, copyrights or other intellectual property rights of NEC or others.
- Descriptions of circuits, software and other related information in this document are provided for illustrative purposes in semiconductor product operation and application examples. The incorporation of these circuits, software and information in the design of customer's equipment shall be done under the full responsibility of customer. NEC assumes no responsibility for any losses incurred by customers or third parties arising from the use of these circuits, software and information.
- While NEC endeavours to enhance the quality, reliability and safety of NEC semiconductor products, customers
  agree and acknowledge that the possibility of defects thereof cannot be eliminated entirely. To minimize
  risks of damage to property or injury (including death) to persons arising from defects in NEC
  semiconductor products, customers must incorporate sufficient safety measures in their design, such as
  redundancy, fire-containment, and anti-failure features.
- NEC semiconductor products are classified into the following three quality grades:
   "Standard", "Special" and "Specific". The "Specific" quality grade applies only to semiconductor products
   developed based on a customer-designated "quality assurance program" for a specific application. The
   recommended applications of a semiconductor product depend on its quality grade, as indicated below.
   Customers must check the quality grade of each semiconductor product before using it in a particular
   application.
  - "Standard": Computers, office equipment, communications equipment, test and measurement equipment, audio and visual equipment, home electronic appliances, machine tools, personal electronic equipment and industrial robots
  - "Special": Transportation equipment (automobiles, trains, ships, etc.), traffic control systems, anti-disaster systems, anti-crime systems, safety equipment and medical equipment (not specifically designed for life support)
  - "Specific": Aircraft, aerospace equipment, submersible repeaters, nuclear reactor control systems, life support systems and medical equipment for life support, etc.

The quality grade of NEC semiconductor products is "Standard" unless otherwise expressly specified in NEC's data sheets or data books, etc. If customers wish to use NEC semiconductor products in applications not intended by NEC, they must contact an NEC sales representative in advance to determine NEC's willingness to support a given application.

(Note)

(1) "NEC" as used in this statement means NEC Corporation and also includes its majority-owned subsidiaries.
 (2) "NEC semiconductor products" means any semiconductor product developed or manufactured by or for NEC (as defined above).