

# Cree® P4 LED Model # LP368PWN1-D0G Data Sheet

130-degree, 7.6 x 7.6 mm LED lamp in white color with water-transparent lens and stopper

# **Applications**

- Indicators
- Illuminations

# Absolute Maximum Ratings $(T_A = 25^{\circ}C)$

Items	Symbol	Absolute Maximum Rating	Unit	
Forward Current	$I_{_{\rm F}}$	30	mA	
Peak Forward Current Note	$I_{\sf FP}$	100	mA	
Reverse Voltage	$V_R$	5	V	
Power Dissipation	$P_{_{D}}$	132	mW	
Operation Temperature $T_{\rm opr}$		-40 ~ +95	°C	
Storage Temperature T <sub>stg</sub>		-40 ~ +100	°C	
Lead Soldering Temperature	$T_{sol}$	Max. 260°C fo (3 mm from the bas	or 3 sec. max. e of the epoxy bulb)	

**Note:** Pulse width  $\leq 0.1$  msec, duty  $\leq 1/10$ .

# Typical Electrical & Optical Characteristics ( $T_A = 25$ °C)

Characteristics	Symbol	Condition	Unit	Minimum	Typical	Maximum
Forward Voltage	V <sub>F</sub>	$I_F = 30 \text{ mA}$	V		3.6	4.4
Reverse Current	$I_R$	$V_R = 5 V$	μΑ			100
Luminous Intensity	$I_{v}$	$I_F = 30 \text{ mA}$	mcd	280	400	
Luminous Flux	$\Phi_{\rm v}$	$I_F = 30 \text{ mA}$	mlm		1100	
Chromaticity	X	$I_F = 30 \text{ mA}$			0.31	
Coordinates	У	$I_F = 30 \text{ mA}$			0.32	
50% Power Angle	2θ1⁄2H-H	$I_F = 30 \text{ mA}$	deg		130	

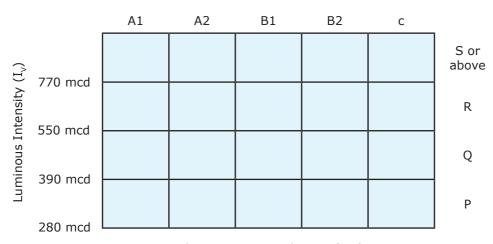


## Standard Bins for LP368PWN1-D0G ( $I_F = 30 \text{ mA}$ )

Lamps are sorted to luminous intensity  $(I_v)$ ,  $V_F$  and chromaticity coordinates (x,y) bins shown.

Orders for LP368PWN1-DOG may be filled with any or all bins contained as below.

All luminous intensity  $(I_v)$ ,  $V_F$  and chromaticity coordinates (x,y) values shown and specified are at  $I_F = 30$  mA.



Chromaticity Coordinates (x,y)

Rank		A1			A2			B1					
Chromaticity	х	0.245	0.264	0.280	0.264	0.264	0.283	0.296	0.280	0.283	0.307	0.313	0.296
Coordinates	У	0.229	0.267	0.248	0.220	0.267	0.305	0.276	0.248	0.305	0.337	0.297	0.276

Rank			В	2	С				
Chromaticity	х	0.307	0.330	0.330	0.313	0.330	0.361	0.356	0.330
Coordinates	У	0.337	0.360	0.318	0.297	0.360	0.385	0.351	0.318

#### Forward Voltage (V<sub>E</sub>)

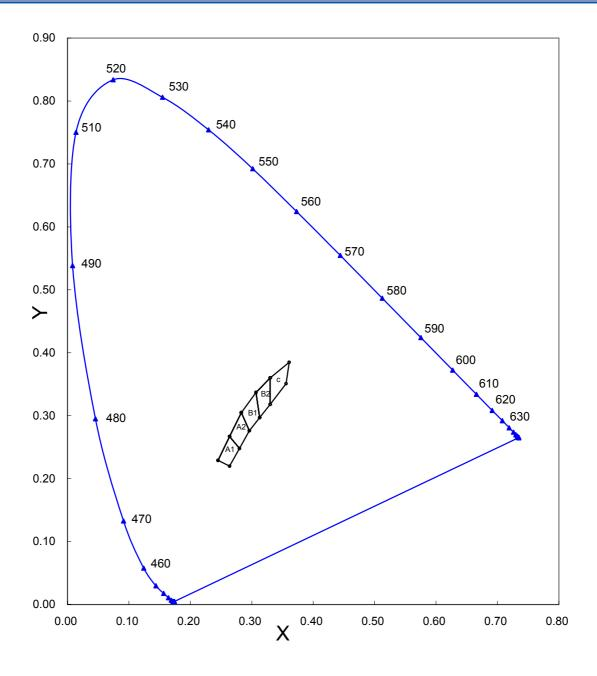
Rank	V7	V8	V9	V10	V11	V12	V13	V14
Voltage	2.8-3.0 V	3.0-3.2 V	3.2-3.4 V	3.4-3.6 V	3.6-3.8 V	3.8-4.0 V	4.0-4.2 V	4.2-4.4 V

#### Important Notes:

- 1. All ranks will be included per delivery; rank ratio will be based on the dice distribution.
- 2. Pb content <1000 ppm.
- 3. Tolerance of measurement of luminous intensity is  $\pm 15\%$ .
- 4. Tolerance of measurement of the chromaticity coordinates is  $\pm 0.01$ .
- 5. Tolerance of measurement of  $V_F$  is  $\pm 0.05$  V.
- 6. Packaging methods are available for selection; please refer to the "Cree LED Lamp Packaging Standard" document.
- 7. Please refer to the "Cree LED Lamp Reliability Test Standards" document for reliability test conditions.
- 8. Please refer to the "Cree LED Lamp Soldering & Handling" document for information about how to use this LED product safely.



## **CIE Chromaticity Diagram**





## **Graphs**

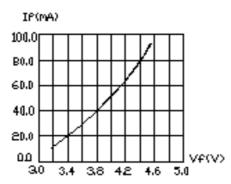


FIG1 FORWARD CURRENT VS. FORWARD VOLTAGE

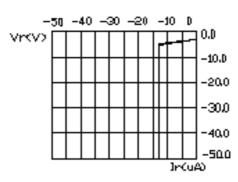


FIG.2 REVERSE CURRENT VS. REVERSE VOLTAGE

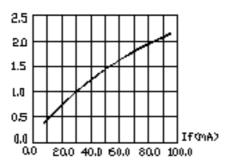


FIG3 RELATIVE LUNINOUS INTENSITY VS. FORWARD CURRENT

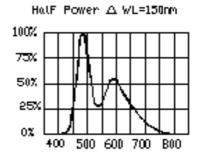


FIG.4 RELATIVE LUMINOUS INTENSITY VS. WAVELENGH

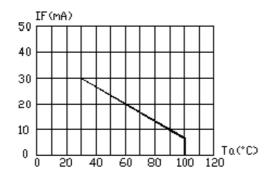


FIG.5 MAXIMUM FORWARD CURRENT VS. AMBIENT TEMPERATURE(TJmax=120°C)

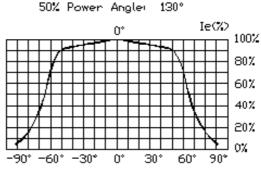


FIG.6 FAR FIELD PATTERN

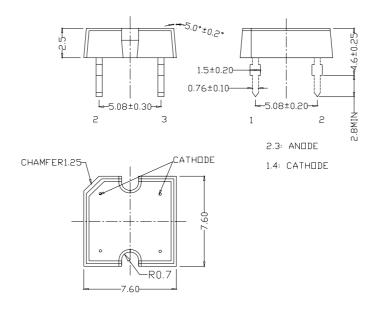


### **Mechanical Dimensions**

All dimensions are in mm. Tolerance is ±0.25 mm unless otherwise noted.

An epoxy meniscus may extend about 1.5 mm down the leads.

Burr around bottom of epoxy may be 0.5 mm max.



#### **Notes**

## RoHS Compliance

The levels of environmentally sensitive, persistent biologically toxic (PBT), persistent organic pollutants (POP), or otherwise restricted materials in this product are below the maximum concentration values (also referred to as the threshold limits) permitted for such substances, or are used in an exempted application, in accordance with EU Directive 2002/95/EC on the restriction of the use of certain hazardous substances in electrical and electronic equipment (RoHS), as amended through April 21, 2006.

#### Vision Advisory Claim

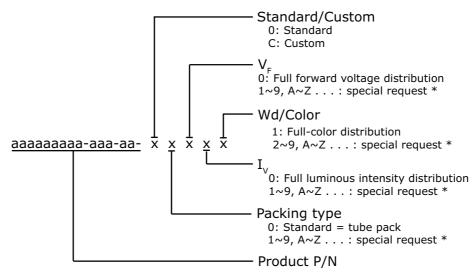
Users should be cautioned not to stare at the light of this LED product. The bright light can damage the eye.



## **Kit Number System**

Cree LED lamps are tested and sorted into performance bins. A bin is specified by ranges of color, forward voltage, and brightness. Sorted LEDs are packaged for shipping in various convenient options. Please refer to the "Cree LED Lamp Packaging Standard" document for more information about shipping and packaging options.

Cree LEDs are sold by order codes in combinations of bins called kits. Order codes are configured in the following manner:



<sup>\*</sup> Contact your Cree sales representative for ordering information.

### **Standard Available Kits\***

Kit Number	Description
LP368PWN-D0G-00001	P4 130 White, FULL RANK, Tube Pack
LP368PWN-D0G-00002	P4 130 White, A1, A2, B1, B2, Tube Pack

<sup>\*</sup> Please contact your Cree representative about the availability of non-standard kits.