



Micro Commercial Components 20736 Marilla Street Chatsworth CA 91311

Phone: (818) 701-4933 (818) 701-4939 Fax:

SD820 THRU SD8100

Features

- Low Switching Noise and Low Forward Voltage Drop
- High Current Capability and High Surge Current Capability
- Lead Free Finish/RoHS Compliant(Note 1) ("P" Suffix designates RoHS Compliant. See ordering information) Epoxy meets UL 94 V-0 flammability rating
- Moisture Sensitivity Level 1

Maximum Ratings

- Operating Temperature: -55°C to +125°C
- Storage Temperature: -55°C to +150°C
- Maximum Thermal Resistance; 30°C/W Junction To Ambient

MCC	Maximum Recurrent Peak	Maximum	Maximum DC Blocking
Part Number	Reverse Voltage	RMS Voltage	Voltage
SD820	20V	14V	20V
SD830	30V	21V	30V
SD840	40V	28V	40V
SD850	50V	35V	50V
SD860	60V	42V	60V
SD880	80V	56V	80V
SD8100	100V	70V	100V

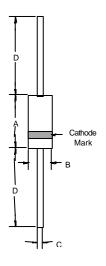
Electrical Characteristics @ 25°C Unless Otherwise Specified

Average Forward Current	I _{F(AV)}	8.0A	T _A = 90°C
Peak Forward Surge Current	I _{FSM}	175A	8.3ms, half sine
Maximum Instantaneous Forward Voltage			
SD820-SD860 SD880-SD8100	V_{F}	.62V .85V	$I_{FM} = 8.0A;$ $T_A = 25^{\circ}C(Note\ 2)$
Maximum DC Reverse Current At Rated DC Blocking Voltage	I _R	0.5mA 50mA	$T_A = 25^{\circ}C$ $T_A = 100^{\circ}C$
Typical Junction Capacitance	CJ	550pF	Measured at 1.0MHz, V _R =4.0V

Notes:1.High Temperature Solder Exemption Applied, see EU Directive Annex 7. 2.Pulse test: Pulse width 300 µsec, Duty cycle 1%

8 Amp Schottky **Barrier Rectifier** 20 to 100 Volts

DO-201AD

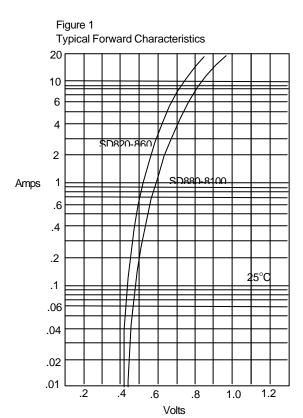


DIMENSIONS							
	INCHES		ММ				
DIM	MIN	MAX	MIN	MAX	NOTE		
Δ	.287	.374	7.30	9.50	NOIL		
В	.189	.208	4.80	5.30			
С	.048	.052	1.20	1.30			
-							
D	1.000		25.40				

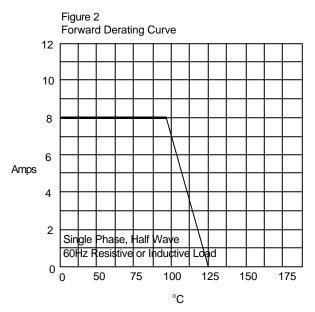
SD820 thru SD8100



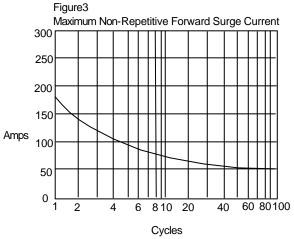
Micro Commercial Components



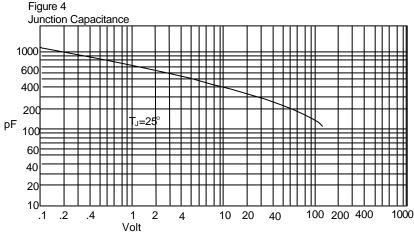
Instantaneous Forward Current - Amperes *versus* Instantaneous Forward Voltage - Volts



Average Forward Rectified Current - Amperes *versus* Ambient Temperature - °C



Peak Forward Surge Current - Amperes *versus* Number Of Cycles At 60Hz - Cycles



Junction Capacitance - pF *versus* Reverse Voltage - Volts



Micro Commercial Components

Ordering Information:

Device	Packing		
Part Number-TP	Tape&Reel: 1.2Kpcs/Reel		
Part Number-AP	Ammo Packing: 1.2Kpcs/Ammo Box		
Part Number-BP	Bulk: 12Kpcs/Carton		

IMPORTANT NOTICE

Micro Commercial Components Corp. reserves the right to make changes without further notice to any product herein to make corrections, modifications, enhancements, improvements, or other changes. **Micro Commercial Components Corp.** does not assume any liability arising out of the application or use of any product described herein; neither does it convey any license under its patent rights, nor the rights of others. The user of products in such applications shall assume all risks of such use and will agree to hold **Micro Commercial Components Corp.** and all the companies whose products are represented on our website, harmless against all damages.

LIFE SUPPORT

MCC's products are not authorized for use as critical components in life support devices or systems without the express written approval of Micro Commercial Components Corporation.

CUSTOMER AWARENESS

Counterfeiting of semiconductor parts is a growing problem in the industry. Micro Commercial Components (MCC) is taking strong measures to protect ourselves and our customers from the proliferation of counterfeit parts. MCC strongly encourages customers to purchase MCC parts either directly from MCC or from Authorized MCC Distributors who are listed by country on our web page cited below. Products customers buy either from MCC directly or from Authorized MCC Distributors are genuine parts, have full traceability, meet MCC's quality standards for handling and storage. MCC will not provide any warranty coverage or other assistance for parts bought from Unauthorized Sources. MCC is committed to combat this global problem and encourage our customers to do their part in stopping this practice by buying direct or from authorized distributors.