

### **DESCRIPTION**

Tyco Electronics introduces the Ultraminiature Coax Connector and Cable Assembly series products. The UMCC series is an ultra low profile coax interconnect solution that meets the ever growing demand for miniaturization in next generation wireless applications. UMCC cable assemblies and connectors are available as double-ended jumpers and inter-series assemblies, and PCB jack receptacles for board mount applications.

Tyco Electronics specializes in solving tough problems with cable assemblies designed and manufactured to meet the most demanding requirements. Tyco Electronics can engineer custom UMCC solutions to meet special requirements. By making Tyco Electronics your partner in cable assembly design, you reduce risk and gain assurance that you will receive your assembly on time, to specification and within budget.

### **APPLICATIONS**

- Wireless LAN, Mini PCI
- Mobile Antenna/GPS/Radio Systems
- PDA / PCS / Cellular Handset applications
- Wireless Communications systems (LAN, GSM, PCS, WCDMA, UMTS)
- Remote measuring equipment

### **KEY FEATURES**

- Ultra low profile (2.0mm or 2.5mm maximum mated height)
- Easy snap on/off mating
- Small footprint on PCB (3mm x 3mm)
- Excellent performance to 6 GHz
- Surface mount and reflow solderable
- 360 degree mated rotation
- Available on 0.81mm, 1.13mm, and 1.37mm dia single shield, and 1.32mm dia double shield cable
- Style A receptacles compatible with Hirose U.FL/U.FL(v) Series connectors\*
- Style B receptacles compatible with Murata GSC Series connectors

### For More Information

## **Technical Support**

Internet:

http://tycoelectronics.com/products/rfcoax **Fmail**:

product.info@tycoelectronics.com

# US Product Manager Cable Assemblies — David Stonfer

Phone: 717-986-5950

Email: david.stonfer@tycoelectronics.com

# US Product Manager Connectors — Claude de Lorraine

Phone: 717-986-5793

Email: cdelorraine@tycoelectronics.com

#### **Europe Product Manager — Rob Smeets**

Phone: +31-736246327

Email: r.smeets@tycoelectronics.com

USA: 1-800-522-6752 Canada: 1-905-470-4425 Mexico: 01-800-733-8926 C. America: 52-55-1106-0803 South America: 55-112103-6000 Hong Kong: 852-2735-1628 Japan: 81-44-844-8013 UK: +44 (0) 800-267-666



### **UMCC – Ultraminiature Coax Connector & Cable Assembly Series**

Page 2

### **SPECIFICATIONS**

REQUIREMENTS DETAIL

**ELECTRICAL** 

Characteristic Impedance: 50 Ohms
Frequency Range: DC to 6 GHz

VSWR (mated pair): 1.30 max DC to 3 GHz

1.40 max 3 to 6 GHz (cable dependent)

Insertion Loss (connectors only): 0.24 dB max DC to 6 GHz

Rated voltage: 60 VAC (rms) – standard recept (Styles A, B) Dielectric Withstanding Voltage: 200 VAC, 50 Hz for 1 min (at sea level)

Insulation Resistance: 500 Megohms min

Contact Resistance (connectors only): 20 milliohms max (Center)

10 milliohms max (Outer, Plug)

10 milliohms max (Outer, Receptacle)

## **MECHANICAL / ENVIRONMENTAL**

Durability: 30 cycles – standard recept (Styles A, B)

Disengagement Force: 2N min perpendicular

4N min orthogonal

Center Contact Retention force: 0.15N min

Tape/Reel Packaging (receptacle): 12mm carrier per EIA-481

Operating Temperature: - 40°C to + 90°C

### **MATERIAL**

Part DescriptionMaterialFinishShellPhosphor BronzeGold or Silver PlatingMale Center ContactBrass or Phos BronzeGold PlatingFemale Center ContactBrass or Phos BronzeGold PlatingInsulator (Plug)PBT (15% G.F.)Black, UL94V-0

Insulator (Receptacle) LCP Beige or Black, UL94V-0

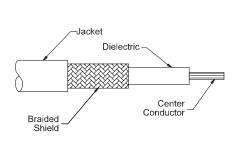


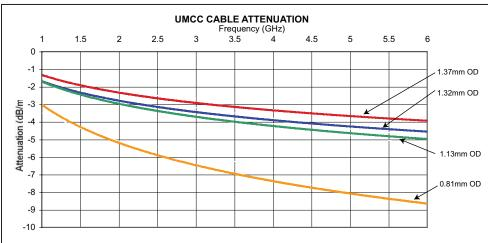
## **UMCC – Ultraminiature Coax Connector & Cable Assembly Series**

Page 3

## **SPECIFICATIONS**

	0.81 mm Diameter	1.13 mm Diameter	1.32mm Diameter	1.37mm Diameter
MATERIALS:				
Center Conductor	Silver Plated Copper	Silver Plated Copper	Silver Plated Copper	Silver Plated Copper
Size	Stranded 7/0.05 mm	Stranded 7/0.08 mm	Stranded 7/0.08 mm	Stranded 7/0.10 mm
Dielectric	FEP or PFA	FEP	FEP	FEP
Size	0.40 mm OD	0.62 mm OD	0.66 mm OD	0.83 mm OD
Shield	Silver Plated Copper Braid	Silver Plated Copper Braid	Double SPL Braid	Silver Plated Copper Braid
Coverage	> 90%	> 90%	> 90%	> 90%
Jacket	FEP or PFA	FEP	> 90%	> 90%
Size	0.81 mm OD	1.13 mm OD	1.32 mm OD	1.37 mm OD
MECHANICAL:				
Minimum Bend Radius	5 mm Single Bend 30 mm Continuous Flexing			
ELECTRICAL:				
Impedance (Ohms)	50±2	50±2	50±2	50±2
Velocity of Propagation	70%	70%	70%	70%
CC Resistance (Ohms/	M) 1.450	0.750	0.560	0.354
Voltage Rating	60 VAC	60 VAC	60 VAC	60 VAC
Attenuation	See Chart See Chart See Chart		See Chart	

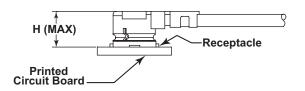




Dimensions are millimeters over inches unless otherwise specified.

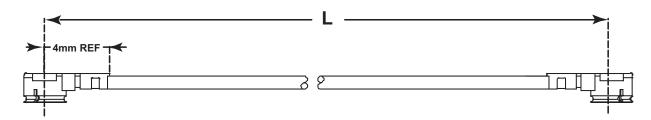


## **Standard Double Ended Cable Assemblies**





Part Number	Cable Dia	Length L	UMCC Cable Connector Type	Mates with PCB Receptalce	Mated Height (H)
2015697-3	0.81mm	50mm	I	Style B	2.0mm
2015697-1	0.81mm	100mm	I	Style B	2.0mm
2015697-2	0.81mm	200mm	I	Style B	2.0mm
2015698-4	0.81mm	50mm	II	Style A	2.0mm
2015698-2	0.81mm	100mm	II	Style A	2.0mm
2015698-3	0.81mm	200mm	II	Style A	2.0mm
2015699-3	0.81mm	50mm	III	Style A	2.5mm
2015699-1	0.81mm	100mm	III	Style A	2.5mm
2015699-2	0.81mm	200mm	III	Style A	2.5mm
2015487-6	1.13mm	50mm	III	Style A	2.5mm
2015487-4	1.13mm	100mm	III	Style A	2.5mm
2015487-5	1.13mm	200mm	III	Style A	2.5mm
2015700-3	1.32mm	50mm	III	Style A	2.5mm
2015700-1	1.32mm	100mm	III	Style A	2.5mm
2015700-2	1.32mm	200mm	III	Style A	2.5mm
2015357-3	1.37mm	50mm	III	Style A	2.5mm
2015357-4	1.37mm	100mm	III	Style A	2.5mm
2015357-2	1.37mm	200mm	III	Style A	2.5mm



Total Length (mm)	Standard Tolerance ) (mm)
25< L <200	+/- 2
200< L <700	+/- 3
700< L <900	+/-4
900< L	+/-5

Note: Shortest length L is 25mm

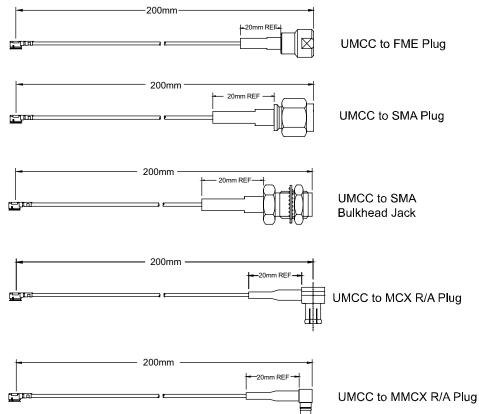
Custom cable assembly lengths available. Contact Tyco Electronics with specific requirements.



## **Interseries Cable Assemblies**



Part Number	Description	Cable Dia	Length	UMCC Conn Type	Mated Height (H)
2032438-1	UMCC Plug to FME Plug	1.37mm	200mm	III	2.5mm
2032439-1	UMCC Plug to SMA Plug	1.37mm	200mm	III	2.5mm
2032440-1	UMCC Plug to SMA Blkhd Jack	1.37mm	200mm	III	2.5mm
2032441-1	UMCC Plug to MCX R/A Plug	0.81mm	200mm	II	2.0mm
2032442-1	UMCC Plug to MCX R/A Plug	1.37mm	200mm	III	2.5mm
2032443-1	UMCC Plug to MMCX R/A Plug	0.81mm	200mm	II	2.0mm
2032444-1	UMCC Plug to MMCX R/A Plug	1.37mm	200mm	III	2.5mm



Custom cable assembly lengths and connector confrgurations are available. Contact Tyco Electronics with specific requirements.

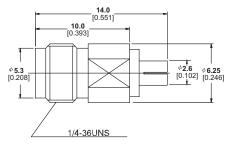


## **Adapters**





Description	<b>UMCC Conn Type</b>
UMCC Plug to SMA Jack	
UMCC Plug to SMA Jack	11/111
UMCC Jack Receptacle to SMA Plug	I
UMCC Jack Receptacle to SMA Plug	11/111
	UMCC Plug to SMA Jack UMCC Plug to SMA Jack UMCC Jack Receptacle to SMA Plug

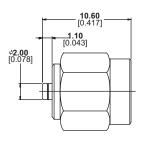


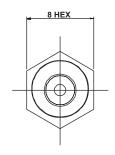
5.6 [0.22]

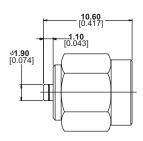
14.0 [0.551] 0.393] 0.208] 0.208] 0.246]

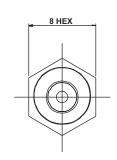
Part Number 1775229

Part Number 1775230









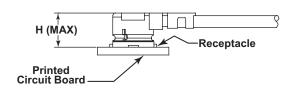
Part Number 1775228

Part Number 1775227

Dimensions are millimeters [inches] unless otherwise specified



## **PCB Receptacles --Style A**

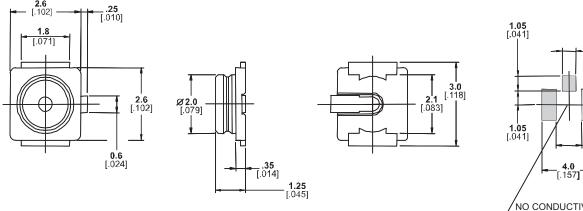






Part Number	Description	Style	Mates with UMCC Cable Conn Type	Mated Height (H)	Packaging
1566230-1	UMCC PCB Receptacle	Α	II/III	2.0mm/2.5mm	Tape (2500 pieces/reel)
1566230-2	UMCC PCB Receptacle	Α	11/111	2.0mm/2.5mm	Bulk (500 pieces/bag)

### **UMCC PCB Receptacle - Style A**



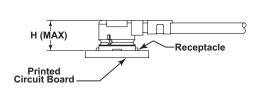
1.05
[.041]
1.0
[.039]
2.2
[.087]
1.05
[.041]
1.09
[.075]

NO CONDUCTIVE TRACES IN THIS AREA
RECOMMENDED P.C.B PATTERN

Dimensions are millimeters [inches] unless otherwise specified



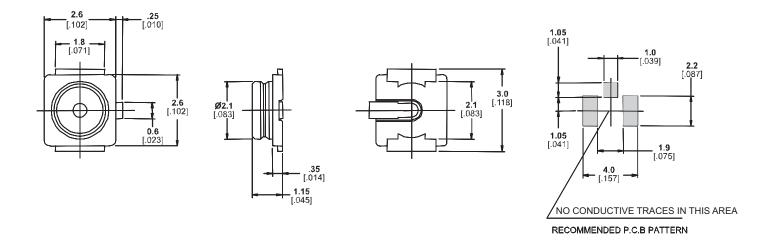
## PCB Receptacles — Style B





Part Number	Description	Style	Mates with UMCC Cable Conn Type	Mated Height (H)	Packaging
1775146-1	UMCC PCB Receptacle	В	I	2.0mm	Tape (2500 pieces/reel)
1775146-2	UMCC PCB Receptacle	В	I	2.0mm	Bulk (500 pieces/bag)

## **UMCC PCB Receptacle - Style B**



Dimensions are millimeters [inches] unless otherwise specified



## **Application Notes**

### **Soldering Profile - SMT Receptacle**

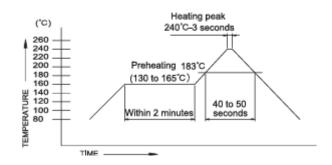
### **Recommended Temperature Profile (Reference)**

- The preferred technique for mounting the SMT Receptacle package is to reflow solder the device onto a PCB (Printed Circuit Board).
- 2) The maximum temperature for the lead of PCB surface does not exceed 240 .
- 3) The right reflow soldering profile is for reference and will modify under individual different conditions.

### Hand Soldering (Reference only)

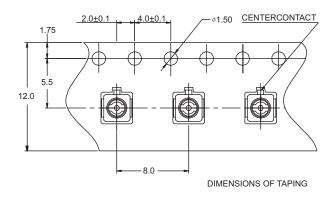
- 1) Soldering iron: The maximum temperature 240.
- 2) Soldering period: within 5 seconds.

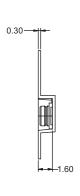
#### RECOMMENDED TEMPERATURE PROFILE (REFERENCE)

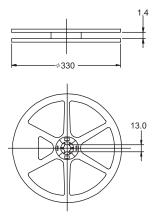


### **Tape and Reel Packaging Specifications**

### **Standard Receptacles**







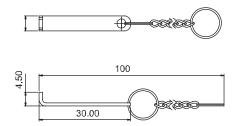
DIMENSIONS REEL (2500 PIECES/REEL)



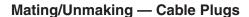
## **Application Notes**

### **Extraction Tool**

Part Number: 1775231-1





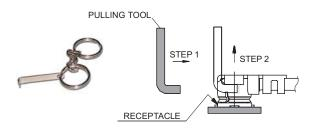


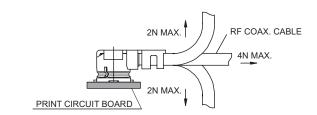
- To mate the connectors, insert the cable plug into the SMT receptacle, making sure the cable plug is as vertical as possible and the mating axis of both connectors are aligned. Do not insert on an extreme angle.
- 2) To unmate the connectors, insert the end portion of the extraction tool under the SMT receptacle connector flanges and pull off vertically in the direction of the mating axis.



Do not apply excessive load to the cable after the connectors are mated. Please refer to the permissible loads indicated in the figure to the right.







#### Disclaimer

While Tyco Electronics Corporation and its affiliates referenced herein ("Tyco Electronics") have made every reasonable effort to ensure the accuracy of the information in this catalog, Tyco Electronics does not guarantee that it is error free, nor does Tyco Electronics make any other representation, warranty or guarantee that the information is accurate, correct reliable or current.

Tyco Electronics reserves the right to make any adjustments to the information contained herein at any time without notice. Tyco Electronics expressly disclaims all implied warranties regarding the information contained herein, including, but not limited to, any implied warranties of merchantability or fitness for a particular purpose. Tyco Electronics' only obligations are those in the Tyco Electronics Standard Terms and Conditions of Sale, and in no case will Tyco Electronics be responsible for any incidental, indirect, or consequential damages arising from the sale, resale, or misuse of its products. Users should independently evaluate the suitability of, and test each product for, their application

© Copyright 2007 by Tyco Electronics Corporation. All Rights Reserved.

TE LOGO and TYCO ELECTRONICS are trademarks.

MURATA is a trademark of Murata Manufacturing Company, Ltd. Murata Manufacturing Company, Ltd. is not affiliated with the UMCC product.

HIROSE is a trademark of Hirose Electric U.S.A. Hirose Electric U.S.A. is not affiliated with the UMCC product.

 $Other\ products, logos, and\ Company\ names\ mentioned\ herein\ may be\ trademarks\ of\ their\ respective\ owners.$ 

1-1773441-5\_11/07\_CCCE\_PDF

